
Specifications

	Balance 30 Pro
WANInterface	2x GE 1x Embedded LTE-A Modem 1x USB Interface
SpeedFusion Hot Failover	•
SpeedFusion WAN Smoothin	ng O ^
SpeedFusion Bandwidth Bon	iding O ^
LAN Interface	4x GE PoE#
Wi-Fi Interface	Dual-Band 802.11ac/a/b/g/n Access Point
Stateful Firewall Throughput	400Mbps
Recommended Users	1-60
LTE-A Modem	Downlink/Uplink Datarate: 300Mbps/50Mbps
IP Passthrough	•
Antenna Connectors	2x SMA Antenna Connectors 4x RP-SMA Wi-Fi Antenna Connectors
Power Input	DC Jack: 10V - 56V
Power Output	Up to Four 802.3af PoE Outputs#
Power Consumption	28W (max.)
Dimensions	1.6 x 10.2 x 5.6 inches 40 x 260 x 143 mm
Weight	2.2 pounds / 1 kg
Operating Temperature	-40° – 149°F / -40° – 65°C
Humidity	15% – 95% (non-condensing)
Certifications	FCC, CE, RoHS
Warranty	1-Year Limited Warranty
^ Available as a license add-on.	







Unbreakable Branch Connectivity

The Balance 30 Pro comes equipped with two Ethernet WAN and one cellular WAN for automatic failover, making it an ideal choice for branch offices that absolutely must stay connected.



SD-WAN With Dual Wired Ports and LTE

The Balance 30 Pro supports two wired connections and one LTE with SD-WAN capabilities for traffic steering, load sharing and failover, powering your critical business continuity.



Redundant SIM Slots for Multiple Carriers

Redundant SIM slots with automatic switching for reliable network. You can set the Balance 30 Pro to automatically switch SIM cards when you're in danger of data overage, or aggregate capacity of multiple SIM data plans.

* PoE Activation Kit is available separately, needs at least 48V of input for PoE output **Product Ordering Information**

	Product Code	Carrier	Embedded Modem	4G Bands	3G Bands
LTEA	BPL-031-LTEA-W-T	Worldwide	1	B1, B2, B3, B4, B5, B7, B8 , B12, B13, B20, B25, B26, B29, B30, B41	WCDMA/HSPA+/DC-HSPA+: B1, B2, B3, B4, B5, B8
LIEA	BPL-031-LTEA-P-T	Asia Pacific	1	B1, B3, B5, B7, B8, B18, B19, B21, B28, B38, B39, B40, B41	WCDMA/HSPA+/DC-HSPA+: B1, B5, B6, B8, B9, B19 TD-SCDMA: B39

Ordering Information - PoE Activation Kit

Description

Stateful Firewall

Product Code

1x 48V Power Supply and PoE License, enables 4x 802.3af PoE Output Ports

WAN USB 4G/3G Modem Support Support for PPPoE, Static IP, DHCP Support for Dynamic DNS services WAN Link Health Check Intelligent Failover Bandwidth Allowance Monitor

ACW-609

LAN DHCP Server for LAN Clients Extended DHCP Options DHCP Reservation DNS Proxy for LAN Clients VLAN on LAN Support

```
DoS Prevention
AP Controlle
```

peplink PEPWAVE

Security



Complete VPN Solution PepVPN / SpeedFusion Hot Failover Site-to-Site VPN Hot Failover 256-bit AES Encryption Pre-shared Key Authentication

Load Balancing Intelligent Failover Per-Service Load Distribution Multiple Algorithms Networking NAT and IP Forwarding

Static Routes

Port Forwarding

SIP ALG, H.323 ALG

UPnP, NAT-PMP

WINS Server

Many to One, One to One NAT NAT Pool

BGP, OSPFv2 and RIPv2 Support

Dynamic Routing IPsec VPN (Network-to-Network) Advanced OoS User Groups Bandwidth Reservation Individual Bandwidth Limit Application Prioritization By User Groups SIP, HTTPS, VPN QoS Custom Application QoS Web Blocking Blacklist

Captive Portal Support Support for Wired and Wireless LAN Clients Support RADIUS Authentication Support LDAP Authentication

Time and Usage Quotas on Open Access Mode Built-in Customizable Splash Page

Device Management Web Administrative Interface Command Line Interface InControl Cloud Manageme Email Notification Active Client & Session Lists Bandwidth Usage Statistics Syslog Service SNMP v1, v2c and v3

Certification FCC, CE, RoHS

> www.peplink.com ©Peplink. All rights reserved.

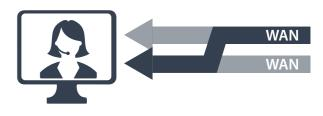
Ref. no: balance-30-pro-201905-v2











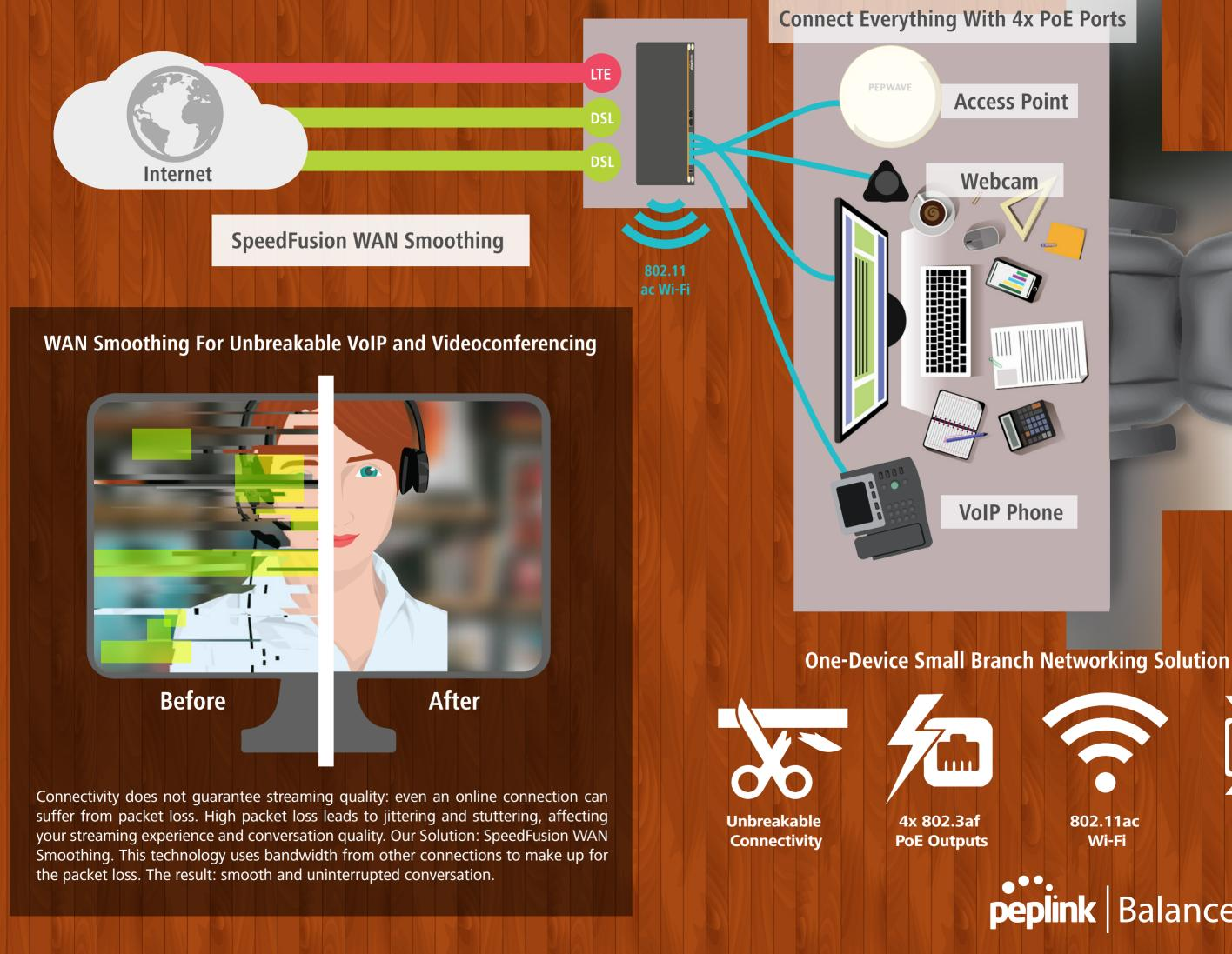
SpeedFusion Hot Failover, Great for VoIP

Balance 30 Pro automatically re-establishes your SpeedFusion connection on lower priority link when your primary WAN fails. Your VPN stays up, and you stay seamlessly connected.



4-port PoE-Enabled GE LAN Switch

With the PoE activation kit, all LAN ports can support PoE output. That way, you can hook PoE powered devices such as IP Phones and additional Wi-Fi APs. Perfect for Branch Networking.

















Traffic Control

peplink Balance 30 Pro

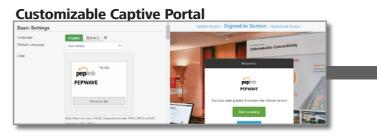
One-Device Retail Connectivity Solution

The Balance 30 Pro can handle all your networking needs. With the PoE activation kit, its four PoE LAN ports can connect and power your payment terminal, IP phones, Wi-Fi hotspots. The Balance 30 Pro has one cellular and two Ethernet connections, ensuring that your network and business will keep running no matter what.

With Peplink PrimeCare Advance, you can enjoy turn the Balance 30 Pro into a source of revenue and customer data. Use the Ad Delivery service to deliver advertisements and surverys to your



Customizable Captive Portal With Ad Delivery



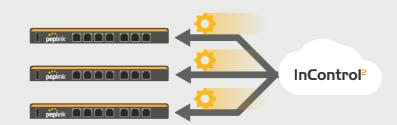
Apply Advertisements and Surveys

Access Point

Phones, PoS Terminals, and Access **Points (Requires PoE Activation Kit)**



InControl: Zero-Touch Provisioning



InControl makes your network scalable. From any web browser, you could remotely push a wide range of settings to multiple devices in your network.

QoS: Determine Traffic Priority

Application	Priority			?
	Manager	Staff	Guest	99999
SIP	↑ High ▼	↑ High ▼	↑ High ▼	×
Skype	↑ High ▼	↑ High ▼	↑ High ▼	×
нттр	– Normal 🔻	– Normal 🔻	– Normal 🔻	×
<u>WoW</u>	↓ Low ▼	↓ Low ▼	↓ Low ▼	×
	Ad	d	•	

QoS enables you to assign different priority levels to different types of traffic. Minimize latency by giving high priority to VoIP traffic. Control data costs by limiting the speed of bandwidth-intensive applications.



Use InControl to customize the captive portal and apply it to any SSID. With InControl's scalable architecture, you can apply the SSID to multiple devices in your network using device tags. Use the cloud-based Ad Delivery Service (ADS) to monetize your Hotspot.

Bulk	Push	Confia	urations
Dan		comig	aracions

InControl ²	Group L	evel SHIELD HQ Helicartier Settings Firmware Policy
Dashboard Reports	Pep VP	N/SpeedFusion 🚓 Network Settings 🧕 Clients 🔯 Settings
Firmware - Group policy		
Product name	Hardware Revision	Firmware Version
Peplink Balance 380	6	Follow organization policy
Peplink SD Switch 8-Port Rugged	1	Follow organization policy

Configuration Scheduling

Midnight Sunday XXXX	Midnight							4am						8	8am I									Noon							4pm								8pm								
	×	×	×	×	×	×	x	x	×	x	x :	x :	k)3	()	()	c x	: >	x	×	×	×	x	×	x	к)	c >	(X	×	x	x	×	×	×	×	×	×	×	x	×	×	×	×					
Monday	×	×	×	×	×	×	×	×	×	×	×	×	×	ĸ :	x :	ĸ	1	-			~	~	~	~	~	~	-	-			~	~	×	×	×	×	×	×	×	×	×	×	×	×	×		
Tuesday	×	×	×	×	×	×	×	×	×	x	×	×	×	x :	x :	ĸ	4	4		· ~	~	~	~	~	~	~	-	4			~	~	x	×	×	×	×	×	×	×	×	×	×	×	×		
Wednesday	×	×	×	×	×	×	×	×	×	×	×	×	×	× :	x :	ĸ	4	4			~	~	~	~	~	~	-	4			~	~	×	×	×	×	×	×	×	×	×	×	×	×	×		
Thursday	×	×	×	×	×	×	×	×	×	×	×	×	×	× :	x :	ĸ		4		· ~	~	~	~	~	~	~	-	4		· ~	~	~	×	×	×	×	×	×	×	×	×	×	×	×	×		
Friday	×	×	×	×	×	×	×	×	×	×	×	×	×	x :	x :	ĸ	1.				~	~	~	~	~	~	~				~	~	×	×	×	×	×	×	×	×	×	×	×	×	×		
Saturday	×	×	×	×	×	×	×	×	×	×	×	×	×	× :	×	< 3	•	•	< x		×	×	×	×	×	×	×	x >	< >	(x	×	×	×	×	×	×	×	×	×	×	×	×	×	×	×		

